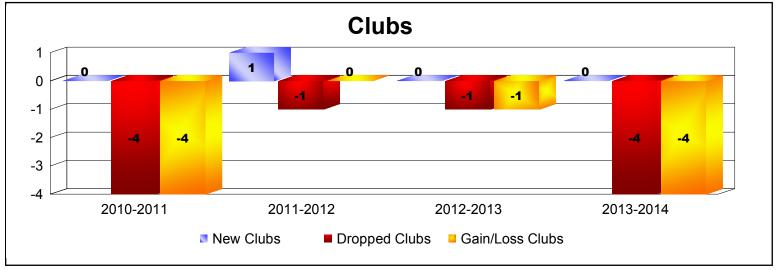
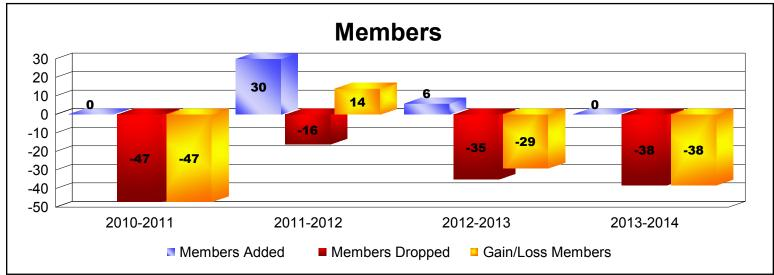
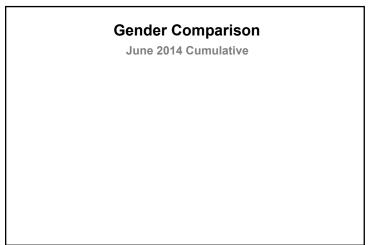
Disbanded DistrictsAs of June 2014 Cumulative

Year	New Clubs	Dropped Clubs	Gain/ Loss Clubs	New Members	Charter Members	Reinstate Members	Transfer Members	Total Member Added	Total Members Dropped	Gain/ Loss Members
2010-2011	0	-4	-4	0	0	0	0	0	-47	-47
2011-2012	1	-1	0	10	20	0	0	30	-16	14
2012-2013	0	-1	-1	5	0	1	0	6	-35	-29
2013-2014	0	-4	-4	0	0	0	0	0	-38	-38
Average	0	-3	-2	4	5	0	0	9	-34	-25









MBR0065 Page 1 of 1 7/23/2015 9:12:02AM